# California High School Exit Examination

### Mathematics Released Test Questions



California Department of Education October 2006

### Introduction

All California public school students must satisfy the California High School Exit Examination (CAHSEE) requirement, as well as all other state and local requirements, in order to receive a high school diploma.

The CAHSEE is divided into two parts: English-language arts and mathematics. All questions on the CAHSEE are evaluated by committees of content experts, including California educators, teachers, and administrators, to ensure the questions' appropriateness for measuring the designated California academic content standards in English-language arts and mathematics. In addition to content, all items are reviewed and approved to ensure their adherence to the principles of fairness and to ensure no bias exists with respect to characteristics such as gender, ethnicity, and language.

This document combines released test questions that have appeared on the mathematics part of the CAHSEE since the 2000-2001 school year, and contains new test questions from the 2005-2006 school year. A similar document for English-language arts is also available. The questions are grouped by strand (e.g., Number Sense). At the beginning of each strand section is a list of the specific standards assessed on the CAHSEE. Following a group of questions is a table that gives the correct answer for each question, the content standard each question is measuring, and the year each question originally appeared on the CAHSEE.

The following table lists each strand, the number of items that appear on the exam, and the number of released test questions that appear in this document.

STRAND	NUMBER OF QUESTIONS ON EXAM	NUMBER OF RELEASED TEST QUESTIONS
Number Sense (NS)	14	33
• Statistics, Data Analysis, and Probability (PS)	12	25
• Algebra and Functions (AF)	17	34
• Measurement and Geometry (MG)	17	39
• Mathematical Reasoning (MR)	8	20
• Algebra I (1A)	12	33
TOTAL	80	184

In selecting test questions for release, three criteria are used: (1) the questions adequately cover the content standards assessed on the CAHSEE; (2) the questions demonstrate a range of difficulty; and (3) the questions present a variety of ways each standard can be assessed. These released test questions do not reflect all of the ways the standards may be assessed. Released test questions will not appear on future tests.

For more information about the CAHSEE, visit the CDE's Web site at http://www.cde.ca.gov/ta/tg/hs/.

#### NUMBER SENSE

The following ten California mathematics academic content standards from the Number Sense strand are assessed on the CAHSEE by 14 test questions and are represented in this booklet by 33 released test questions. These questions represent only a few of the ways in which these standards may be assessed on the CAHSEE.

	GRADE 7 — NUMBER SENSE
Standard Set 1.0	Students know the properties of, and compute with, rational numbers expressed in a variety of forms:
1.1	Read, write, and compare rational numbers in scientific notation (positive and negative powers of 10) with approximate numbers using scientific notation.
1.2	Add, subtract, multiply, and divide rational numbers (integers, fractions, and terminating decimals) and take positive rational numbers to whole-number powers.
1.3	Convert fractions to decimals and percents and use these representations in estimations, computations, and applications.
1.6	Calculate the percentage of increases and decreases of a quantity.
1.7	Solve problems that involve discounts, markups, commissions, and profit, and compute simple and compound interest.
Standard Set 2.0	Students use exponents, powers, and roots, and use exponents in working with fractions:
2.1	Understand negative whole-number exponents. Multiply and divide expressions involving exponents with a common base.
2.2	Add and subtract fractions by using factoring to find common denominators.
2.3	Multiply, divide, and simplify rational numbers by using exponent rules.
2.4	Use the inverse relationship between raising to a power and extracting the root of a perfect square integer; for an integer that is not square, determine without a calculator the two integers between which its square root lies and explain why.
2.5	Understand the meaning of the absolute value of a number; interpret the absolute value as the distance of the number from zero on a number line; and determine the absolute value of real numbers.

#### Number Sense

 $\frac{11}{12} - \begin{pmatrix} 1 & 1 \\ 3 & 4 \end{pmatrix} =$ 1. The radius of the earth's orbit is 4. 150,000,000,000 meters. What is this number in scientific notation? A  $1.5 \times 10^{-11}$ A 3  $1.5 \times 10^{11}$ B 3 4 С  $15 \times 10^{10}$ B **D**  $150 \times 10^9$  $\frac{5}{6}$ M00213 С 9  $3.6 \times 10^2 =$ 2. D 5 3.600 Α M02048 B 36 Which of the following numerical 5. С 360 expressions results in a negative number? **D** 3,600 A (-7) + (-3)M00036 **B** (-3) + (7)The five members of a band are getting new 3. **C** (3) + (7)outfits. Shirts cost \$12 each, pants cost \$29 **D** (3) + (-7) + (11)each, and boots cost \$49 a pair. What is the total cost of the new outfits for all of the M00116 members? One hundred is multiplied by a number 6. \$90 Α between 0 and 1. The answer has to be \$95 B A less than 0. С \$450 between 0 and 50 but not 25. B D \$500 between 0 and 100 but not 50. С M00331 **D** between 0 and 100. M00275

- 3 —

Numl	ber Sei	nse

7. John uses  $\frac{2}{3}$  of a cup of oats per serving to make oatmeal. How many cups of oats does he need to make 6 servings?

**A** 
$$2\frac{2}{3}$$
  
**B** 4

**D** 9

C  $5\frac{1}{3}$ 

M23015

- 8. If Freya makes 4 of her 5 free throws in a basketball game, what is her free throw shooting percentage?
  - A 20%
  - **B** 40%
  - **C** 80%
  - **D** 90%

M00223

- 9. Some students attend school 180 of the 365 days in a year. About what part of the year do they attend school?
  - A 18%
  - **B** 50%
  - C 75%
  - **D** 180%

M00047

M13470

- 10. What number equals  $\frac{3}{8}$ ?
  - **A** 0.267
  - **B** 0.375
  - **C** 2.67
  - **D** 3.75

- 11. The cost of an afternoon movie ticket last year was \$4.00. This year an afternoon movie ticket costs \$5.00. What is the percent increase of the ticket from last year to this year?
  - A 10%
    B 20%
    C 25%
  - **D** 40%

M02158

- 12. The price of a calculator has decreased from \$12.00 to \$9.00. What is the percent of decrease?
  - A 3%
  - **B** 25%
  - **C** 33%
  - **D** 75%

- M02868
- 13. The weekly sales of a magazine increased from 500,000 to 600,000. By what percent did the magazine sales increase?
  - **A** 17%
  - **B** 20%
  - **C** 83%
  - **D** 120%

M11242

- 14. Sally puts \$200.00 in a bank account. Each year the account earns 8% simple interest. How much interest will be earned in three years?
  - **A** \$16.00
  - **B** \$24.00
  - **C** \$48.00
  - **D** \$160.00

M02119

This is a sample of California High School Exit Examination questions. This is NOT an operational test form. Test scores cannot be projected based on performance on released test questions. Copyright © 2006 by the California Department of Education.

#### Number Sense

19. Which number equals  $(2)^{-4}$ ? They are on sale for 25% off. What is the sale price of the jeans? -8Α \$6.00 Α B \$18.00 1 B 16 С \$20.00 **D** \$30.00 С 16 M02870 1 D 16. A CD player regularly sells for \$80. It is on 8 sale for 20% off. What is the sale price of the **CD** player? A \$16  $10^{-2}$ 20. B \$60 С \$64 D \$96  $10^{-6}$ A M02425  $10^{-2}$ B  $10^{2}$ С 17. Jana bought a car for \$4200 and later sold it  $10^{8}$ D for a 30% profit. How much did Jana sell the car for?

15. A pair of jeans regularly sells for \$24.00.

21. Which of the following is equivalent to

M12679

M02832

M10015

A \$1260 B \$2940  $7^{-6} \bullet 7^4$ ? С \$5460  $7^{-24}$ A **D** \$7140  $7^{-10}$ B M10580  $7^{-2}$ С  $7^{2}$ D 18. A salesperson at a clothing store earns a 2% commission on all sales. How much commission does the salesperson earn on a \$300 sale? Α \$6 B \$15 С \$60 \$150 D M20470

This is a sample of California High School Exit Examination questions. This is NOT an operational test form. Test scores cannot be projected based on performance on released test questions. Copyright © 2006 by the California Department of Education.

— 5 —

#### Number Sense 22. Which fraction is equivalent to $\frac{5}{6} + \frac{7}{8}$ ? 25. $(3^8)^2 =$ $\frac{35}{48}$ A $3^{4}$ A 36 B 6 B 310 С 7 D 316 20 С M02406 21 26. $4^3 \times 4^2 =$ D 24 45 A M12713 B 46 С $16^{5}$ 23. Which of the following is the prime factored D $16^{6}$ form of the lowest common denominator M02661 of $\frac{7}{10} + \frac{8}{15}$ ? 27. What is $6^2 \cdot 2^2$ ? A $5 \times 1$ A 32 $2 \times 3 \times 5$ B B 48 $2 \times 5 \times 3 \times 5$ С С 144 D $10 \times 15$ D 256 M02826 M22029 24. What is $\frac{3}{4} - \frac{1}{6}$ ? 28. The square root of 150 is between 10 and 11. Α Α 6 B 11 and 12. 12 and 13. С B 3 D 13 and 14. M02666 С 29. The square of a whole number is between 11 1,500 and 1,600. The number must be D $\overline{12}$ between M13552 30 and 35. A 35 and 40. B С 40 and 45. 45 and 50. D M00313

#### Number Sense

- 30. Between which two integers is the value of  $\sqrt{61}$ ?
  - A 6 and 7
  - **B** 7 and 8
  - **C** 8 and 9
  - **D** 9 and 10

M22059

31. If |x| = 3, what is the value of x?

- A -3 or 0
- **B** -3 or 3
- **C** 0 or 3
- **D** -9 or 9

M02122

M02667

#### **32.** What is the absolute value of -4?

- A -4
- **B**  $-\frac{1}{4}$
- C  $\frac{1}{4}$
- **D** 4

### **33.** Which number has the greatest absolute value?

- A -17
- **B** −13
- **C** 15
- **D** 19

M12795

7 —

#### Number Sense

Question Number	Correct Answer	Standard	School Year of Exam
1	В	7NS1.1	2001-2002
2	C	7NS1.1	2000-2001
3	С	7NS1.2	2001-2002
4	А	7NS1.2	2001-2002
5	А	7NS1.2	2000-2001
6	D	7NS1.2	2000-2001
7	В	7NS1.2	2003-2004
8	С	7NS1.3	2001-2002
9	В	7NS1.3	2000-2001
10	В	7NS1.3	2005-2006
11	С	7NS1.6	2001-2002
12	В	7NS1.6	2000-2001
13	В	7NS1.6	2004-2005
14	С	7NS1.7	2001-2002
15	В	7NS1.7	2000-2001
16	С	7NS1.7	2000-2001
17	С	7NS1.7	2003-2004
18	А	7NS1.7	2004-2005
19	С	7NS2.1	2002-2003
20	С	7NS2.1	2001-2002
21	С	7NS2.1	2003-2004
22	D	7NS2.2	2002-2003
23	В	7NS2.2	2000-2001
24	С	7NS2.2	2003-2004
25	D	7NS2.3	2001-2002
26	А	7NS2.3	2000-2001
27	С	7NS2.3	2005-2006
28	С	7NS2.4	2001-2002
29	В	7NS2.4	2000-2001
30	В	7NS2.4	2005-2006
31	В	7NS2.5	2001-2002
32	D	7NS2.5	2000-2001
33	D	7NS2.5	2005-2006

This is a sample of California High School Exit Examination questions. This is NOT an operational test form. Test scores cannot be projected based on performance on released test questions. Copyright © 2006 by the California Department of Education.

**— 8** —

#### STATISTICS, DATA ANALYSIS, AND PROBABILITY

The following seven California mathematics academic content standards from the Statistics, Data Analysis, and Probability strand are assessed on the CAHSEE by 12 test questions and are represented in this booklet by 25 released test questions. These questions represent only a few of the ways in which these standards may be assessed on the CAHSEE.

GRADE 6 — STATISTICS, DATA ANALYSIS, AND PROBABILITY			
Standard Set 1.0	Students compute and analyze statistical measurements for data sets:		
1.1	Compute the range, mean, median, and mode of data sets.*		
Standard Set 2.0	Students use data samples of a population and describe the characteristics and limitations of the samples:		
2.5	Identify claims based on statistical data and, in simple cases, evaluate the validity of the claims.		
Standard Set 3.0	Students determine theoretical and experimental probabilities and use these to make predictions about events:		
3.1	Represent all possible outcomes for compound events in an organized way (e.g., tables, grids, tree diagrams) and express the theoretical probability of each outcome.		
3.3	Represent probabilities as ratios, proportions, decimals between 0 and 1, and percentages between 0 and 100 and verify that the probabilities computed are reasonable; know that if $P$ is the probability of an event, 1 - $P$ is the probability of an event not occurring.		
3.5	Understand the difference between independent and dependent events.		
GRADI	E 7 — STATISTICS, DATA ANALYSIS, AND PROBABILITY		
Standard Set 1.0	Students collect, organize, and represent data sets that have one or more variables and identify relationships among variables within a data set by hand and through the use of an electronic spreadsheet software program:		
1.1	Know various forms of display for data sets, including a stem-and-leaf plot or box-and- whisker plot; use the forms to display a single set of data or to compare two sets of data.*		
1.2	Represent two numerical variables on a scatterplot and informally describe how the data points are distributed and any apparent relationship that exists between the two variables (e.g., between time spent on homework and grade level).		

\* The crossed-out portion of this standard is not assessed on the CAHSEE, but is still included in grade-level standards.

34. Donald priced six personal Compact Disc (CD) players. The prices are shown below.

#### \$21.00, \$23.00, \$21.00, \$39.00, \$25.00, \$31.00

#### What is the median price?

- **A** \$21.00
- **B** \$24.00
- **C** \$27.00
- **D** \$30.00

- M02964
- 35. Rico's first three test scores in biology were 65, 90, and 73. What was his mean score?
  - A 65
  - **B** 73
  - **C** 76
  - **D** 90

M02247

**36.** The chart below shows the mathematics test scores of three students.

	Test 1	Test 2	Test 3	Test 4
Parisa	7	8	10	6
Hector	6	7	9	10
Charles	8	10	10	9

Mathematics Test Scores

#### What is Hector's mean score?

- **A** 6
- **B** 7
- **C** 8
- **D** 9

M00124

**37.** The box below shows the number of kilowatt-hours of electricity used last month at each of the houses on Harris Street.

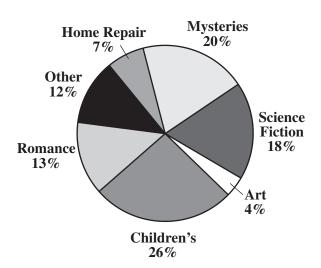
620, 570, 570, 590, 560, 640, 590, 590, 580

#### What is the mode of these data?

- **A** 560
- **B** 580
- **C** 590
- **D** 640

M12248

**38.** The Smithburg town library wanted to see what types of books were borrowed most often.



#### According to the circle graph shown above ----

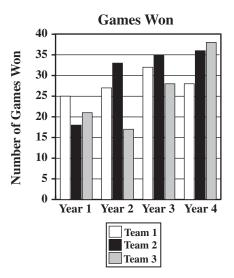
- A more Children's books were borrowed than Romance and Science Fiction combined.
- **B** more than half of the books borrowed were Children's, Mysteries, and Art combined.
- C more Mysteries were borrowed than Art and Science Fiction combined.
- **D** more than half of the books borrowed were Romance, Mysteries, and Science Fiction combined.

– 10 —

- **39.** Three-fourths of the 36 members of a club attended a meeting. Ten of those attending the meeting were female. Which one of the following questions can be answered with the information given?
  - **A** How many males are in the club?
  - **B** How many females are in the club?
  - C How many male members of the club attended the meeting?
  - **D** How many female members of the club did not attend the meeting?

M00261

40. The number of games won over four years for three teams is shown on the graph below.



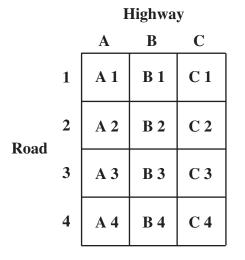
### Which statement is true based on this information?

- A Team 3 always came in second.
- **B** Team 1 had the best average overall.
- C Team 1 always won more games than Team 3.
- **D** Team 2 won more games each year than in the previous year.

M10300

-11-

41. To get home from work, Curtis must get on one of the three highways that leave the city. He then has a choice of four different roads that lead to his house. In the diagram below, each letter represents a highway, and each number represents a road.



If Curtis randomly chooses a route to travel home, what is the probability that he will travel Highway B and Road 4?

**A** 
$$\frac{1}{16}$$
  
**B**  $\frac{1}{12}$   
**C**  $\frac{1}{4}$   
**D**  $\frac{1}{3}$ 

M02512

42. The table below shows all of the possible outcomes when flipping three fair coins at the same time.

First	Second	Third
Coin	Coin	Coin
Н	Н	Н
Н	Н	Т
Н	Т	Н
Н	Т	Т
Т	Н	Н
Т	Н	Т
Т	Т	Н
Т	Т	Т

### Which of the following statements must be true?

A The probability that exactly two coins have

the same outcome is  $\frac{1}{2}$ .

- **B** The probability of getting exactly one tail is higher than getting exactly two tails.
- **C** The probability of getting at least one head is higher than the probability of getting at least one tail.
- **D** The probability that all of the coins will land on heads is the same as the probability that all of the coins will land on tails.

M13243

**— 12 —** 

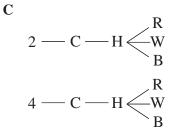
43. Carmen wants to buy a new car. Her choices are a 2-door or a 4-door, a convertible top or a hard top, and red, white, or black. Which of the following tree diagrams represents all the possible choices for the car?

D

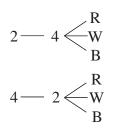
A  

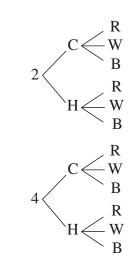
$$2 - C < \binom{R}{W}_{B}$$

$$4 - H < \binom{R}{W}_{B}$$



B



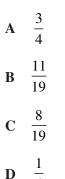


M00406

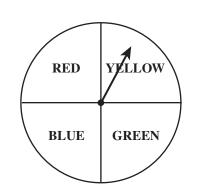
This is a sample of California High School Exit Examination questions. This is NOT an operational test form. Test scores cannot be projected based on performance on released test questions. Copyright © 2006 by the California Department of Education.

**— 13 —** 

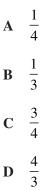
44. A bucket contains 3 bottles of apple juice, 2 bottles of orange juice, 6 bottles of tomato juice, and 8 bottles of water. If Kira randomly selects a bottle, what is the probability that she will select a drink other than water?



M11379



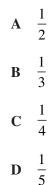
45. The spinner shown above is fair. What is the probability that the spinner will <u>not</u> stop on red if you spin it one time?



46. Fran has 16 CDs in a box: 6 country, 6 rock, 2 dance, and 2 classical. If she takes out one CD without looking, what is the probability that she will pick a rock or country CD?

A	25%		
B	50%		
С	75%		
D	100%		

47. Mr. Gulati is holding five cards numbered 1 through 5. He has asked five students to each randomly pick a card to see who goes first in a game. Whoever picks the card numbered 5 goes first. Juanita picks first, gets the card numbered 4, and keeps the card. What is the probability that Yoko will get the card numbered 5 if she picks second?



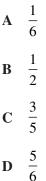
M02145



48. A bag contained four green balls, three red balls, and two purple balls. Jason removed one purple ball from the bag and did <u>not</u> put the ball back in the bag. He then randomly removed another ball from the bag. What is the probability that the second ball Jason removed was purple?

**A** 
$$\frac{1}{36}$$
  
**B**  $\frac{1}{9}$   
**C**  $\frac{1}{8}$   
**D**  $\frac{2}{9}$ 

49. Heather flipped a coin five times, and each time it came up heads. If Heather flips the coin one more time, what is the theoretical probability that it will come up tails?



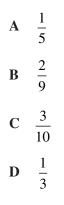
M02171

M03097

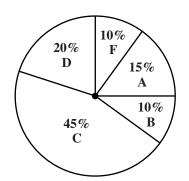
50. Anna has the letter tiles below in a bag.



She reached in the bag and pulled out an S. She then put the tile back in the bag. If Anna randomly selects a tile from the bag, what is the probability she will select an S again?

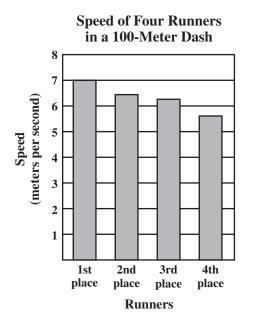


M25311



- 51. The circle graph shown above represents the distribution of the grades of 40 students in a certain geometry class. How many students received As or Bs?
  - **A** 6
  - **B** 10
  - **C** 15
  - **D** 20

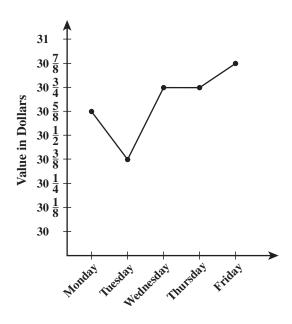




- 52. Based on the bar graph shown above, which of the following conclusions is true?
  - A Everyone ran faster than 6 meters per second.
  - **B** The best possible rate for the 100-meter dash is 5 meters per second.
  - **C** The first-place runner was four times as fast as the fourth-place runner.
  - **D** The second-place and third-place runners were closest in time to one another.

M00279

53. The graph below represents the closing price of a share of a certain stock for each day of a week.



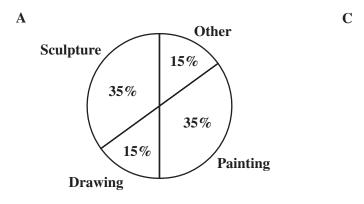
Which day had the greatest increase in the value of this stock over that of the previous day?

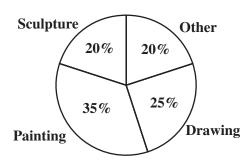
- A Tuesday
- **B** Wednesday
- C Thursday
- **D** Friday

54. The students at a high school were asked to name their favorite type of art. The table below shows the results of the survey.

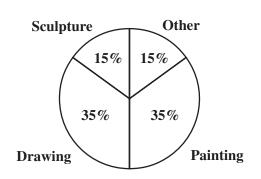
Art Survey		
Type of Art Number of Students		
Painting	714	
Drawing	709	
Sculpture	296	
Other	305	

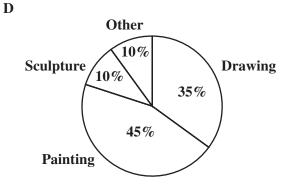
Which circle graph BEST shows these data?



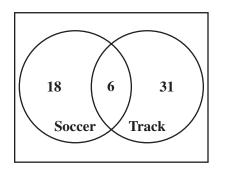


B





55. The Venn diagram below shows the number of girls on the soccer and track teams at a high school.



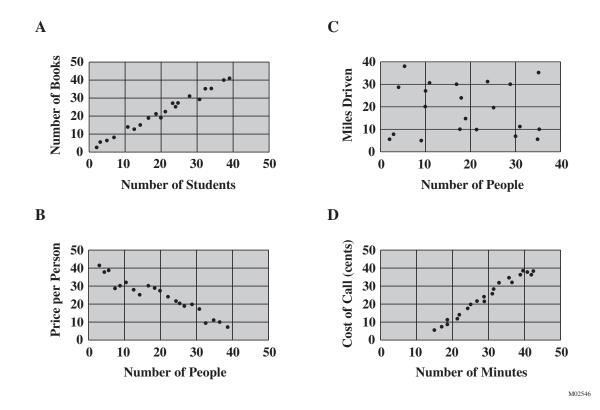
### How many girls are on both the soccer and track teams?

- **A** 6
- **B** 12
- **C** 49
- **D** 55

M21162

This is a sample of California High School Exit Examination questions. This is NOT an operational test form. Test scores cannot be projected based on performance on released test questions. Copyright © 2006 by the California Department of Education.

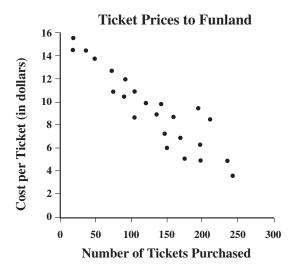
**— 18 —** 



#### 56. Which scatterplot shows a negative correlation?

This is a sample of California High School Exit Examination questions. This is NOT an operational test form. Test scores cannot be projected based on performance on released test questions. Copyright © 2006 by the California Department of Education.

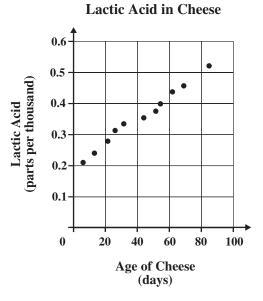
**— 19 —** 



- 57. The cost of a ticket to Funland varies according to the season. Which of the following conclusions about the number of tickets purchased and the cost per ticket is best supported by the scatterplot above?
  - A The cost per ticket increases as the number of tickets purchased increases.
  - **B** The cost per ticket is unchanged as the number of tickets purchased increases.
  - **C** The cost per ticket decreases as the number of tickets purchased increases.
  - **D** There is no relationship between the cost per ticket and the number of tickets purchased.

M02208

58. The scatterplot below shows the time cheese has been aging and the amount of lactic acid present in the cheese.



### Which statement is MOST strongly supported by the scatterplot?

- A The longer cheese ages, the more lactic acid is present.
- **B** The longer cheese ages, the less lactic acid is present.
- **C** The amount of lactic acid present remains constant as cheese ages.
- **D** No relationship exists between the time cheese ages and the amount of lactic acid present.

Question Number	Correct Answer	Standard	School Year of Exam
34	В	6PS1.1	2002-2003
35	С	6PS1.1	2001-2002
36	С	6PS1.1	2000-2001
37	С	6PS1.1	2003-2004
38	D	6PS2.5	2002-2003
39	С	6PS2.5	2001-2002
40	D	6PS2.5	2003-2004
41	В	6PS3.1	2001-2002
42	D	6PS3.1	2003-2004
43	D	6PS3.1	2004-2005
44	В	6PS3.3	2002-2003
45	С	6PS3.3	2000-2001
46	С	6PS3.3	2004-2005
47	С	6PS3.5	2001-2002
48	С	6PS3.5	2001-2002
49	В	6PS3.5	2000-2001
50	С	6PS3.5	2005-2006
51	В	7PS1.1	2002-2003
52	D	7PS1.1	2001-2002
53	В	7PS1.1	2000-2001
54	В	7PS1.1	2004-2005
55	А	7PS1.1	2005-2006
56	В	7PS1.2	2001-2002
57	С	7PS1.2	2000-2001
58	А	7PS1.2	2003-2004

This is a sample of California High School Exit Examination questions. This is NOT an operational test form. Test scores cannot be projected based on performance on released test questions. Copyright © 2006 by the California Department of Education.

#### ALGEBRA AND FUNCTIONS

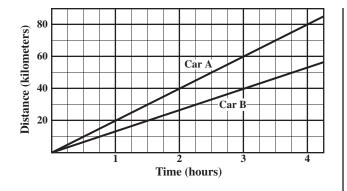
The following ten California mathematics academic content standards from the Algebra and Functions strand are assessed on the CAHSEE by 17 test questions and are represented in this booklet by 34 released test questions. These questions represent only a few of the ways in which these standards may be assessed on the CAHSEE.

	GRADE 7 — ALGEBRA AND FUNCTIONS
Standard Set 1.0	Students express quantitative relationships by using algebraic terminology, expressions, equations, inequalities, and graphs:
1.1	Use variables and appropriate operations to write an expression, an equation, an inequality, or a system of equations or inequalities that represents a verbal description (e.g., three less than a number, half as large as area A).
1.2	Use the correct order of operations to evaluate algebraic expressions such as $3(2x + 5)^2$ .
1.5	Represent quantitative relationships graphically and interpret the meaning of a specific part of a graph in the situation represented by the graph.
Standard Set 2.0	Students interpret and evaluate expressions involving integer powers and simple roots:
2.1	Interpret positive whole-number powers as repeated multiplication and negative whole-number powers as repeated division or multiplication by the multiplicative inverse. Simplify and evaluate expressions that include exponents.
2.2	Multiply and divide monomials; extend the process of taking powers and extracting roots to monomials when the latter results in a monomial with an integer exponent.
Standard Set 3.0	Students graph and interpret linear and some nonlinear functions:
3.1	Graph functions of the form $y = nx^2$ and $y = nx^3$ and use in solving problems.
3.3	Graph linear functions, noting that the vertical change (change in <i>y</i> -value) per unit of horizontal change (change in <i>x</i> -value) is always the same and know that the ratio ("rise over run") is called the slope of a graph.
3.4	Plot the values of quantities whose ratios are always the same (e.g., cost to the number of an item, feet to inches, circumference to diameter of a circle). Fit a line to the plot and understand that the slope of the line equals the quantities.
Standard Set 4.0	Students solve simple linear equations and inequalities over the rational numbers:
4.1	Solve two-step linear equations and inequalities in one variable over the rational numbers, interpret the solution or solutions in the context from which they arose, and verify the reasonableness of the results.
4.2	Solve multistep problems involving rate, average speed, distance, and time or a direct variation.

59. Which of the following inequalities represents the statement, "A number, x, decreased by 13 is less than or equal to 39"? A $13 - x \ge 39$ B $13 - x \le 39$ C $x - 13 \le 39$ D $x - 13 < 39$	<ul> <li>62. In a certain room, the number of chairs, <i>c</i>, is equal to 3 times the number of tables, <i>t</i>.</li> <li>Which equation matches the information?</li> <li>A 3 • <i>c</i> = <i>t</i></li> <li>B 3 • <i>t</i> = <i>c</i></li> <li>C 3 • <i>c</i> = 3 • <i>t</i></li> <li>D <i>c</i> • <i>t</i> = 3</li> </ul>
<ul> <li>60. A shopkeeper has x kilograms of tea in stock. He sells 15 kilograms and then receives a new shipment weighing 2y kilograms. Which expression represents the weight of the tea he now has?</li> <li>A x - 15 - 2y</li> <li>B x + 15 + 2y</li> <li>C x + 15 - 2y</li> <li>D x - 15 + 2y</li> </ul>	63. At a local bookstore, books that normally cost <i>b</i> dollars are on sale for 10 dollars off the normal price. How many dollars does it cost to buy 3 books on sale? A $3b-10$ B $3b+10$ C $3(b-10)$ D $3(b+10)$
61. Divide a number by 5 and add 4 to the result. The answer is 9. Which of the following equations matches these statements? A $4 = 9 + \frac{n}{5}$ B $\frac{n}{5} + 4 = 9$ C $\frac{5}{n} = 4$ D $\frac{n+4}{5} = 9$	64. If $n = 2$ and $x = \frac{1}{2}$ , then $n(4 - x) =$ A 1 B 3 C 7 D 10 M00034 65. If $h = 3$ and $k = 4$ , then $\frac{hk + 4}{2} - 2 =$ A 6 B 7 C 8 D 10 M00052

#### **California High School Exit Examination**

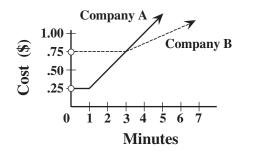
#### Algebra and Functions



- 66. After three hours of travel, Car A is about how many kilometers ahead of Car B?
  - **A** 2
  - **B** 10
  - **C** 20
  - **D** 25

M00066

67. The cost of a long distance call charged by each of two telephone companies is shown on the graph below.



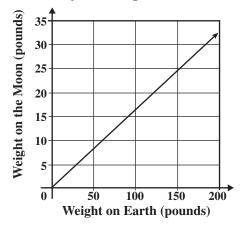
### Company A is less expensive than Company B for

- A all calls.
- **B** 3 minute calls only.
- **C** calls less than 3 minutes.
- **D** calls longer than 3 minutes.

M02840

**68.** The graph below compares the weight of an object on Earth to its weight on the Moon.

#### An Object's Weight on the Moon



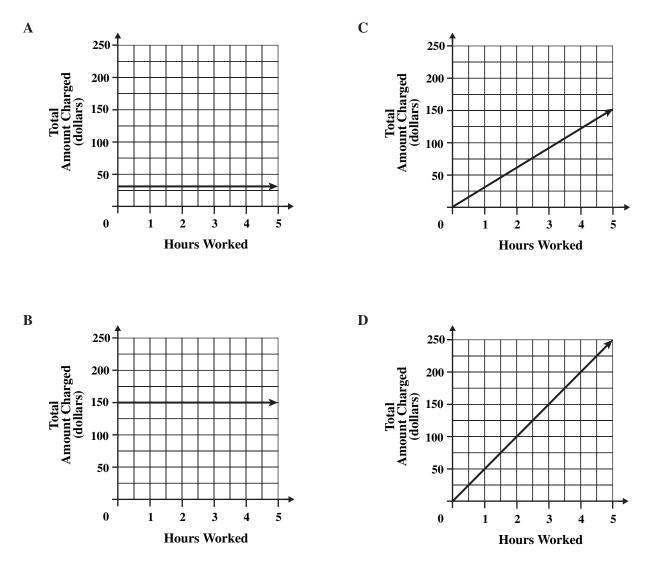
## What is the approximate weight on the Moon of an astronaut who weighs 120 pounds on Earth?

- A 15 pounds
- B 20 pounds
- C 25 pounds
- **D** 30 pounds

M10668

24 -

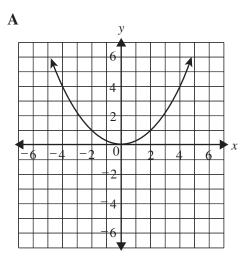
69. Amy works as a computer consultant. She charges \$30 per hour for her work. Which graph shows the relationship between the number of hours Amy works and the amount of money she charges for her work?

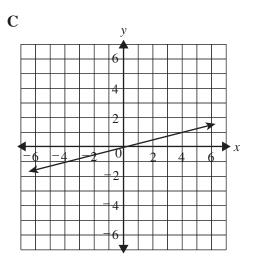


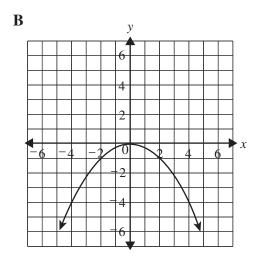
M21619

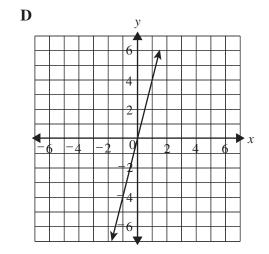
70. $x^3y^3 =$		74. Simplify the expression shown belo	)W.	
A $9xy$		$(5x^2z^2)(8xz^3)$		
$\mathbf{B}  (xy)^6$				
$\mathbf{C}$ 3xy		<b>A</b> $40x^2z^6$		
$\mathbf{D}$ xxxyyy		<b>B</b> $40x^3z^5$		
	M02879	<b>C</b> $40x^3z^6$		
71. What does $x^5$ equal when $x = -2$ ?		<b>D</b> $40x^5z^5$	M02009	
A -32		75. Simplify the expression shown belo	DW.	
<b>B</b> -10		$(6a^4bc)(7ab^3c)$		
$\mathbf{C} = \frac{1}{2}$		A $13a^4b^3c$		
C $-\frac{1}{32}$		<b>B</b> $13a^5b^4c^2$		
<b>D</b> 32		C $42a^4b^3c$		
2 22		$\mathbf{D}  42a^5b^4c^2$		
	M12857		M02109	
72. Which of the following is equivalent to $(6x - 2)(6x - 2)(6x + 2)$ ?	-	76. Which expression is equivalent to $7a^2b \cdot 7bc^2$ ?		
A $(6x-2)^3$		<b>A</b> $14a^2b^2c^2$		
<b>B</b> $(6x+2)^3$		<b>B</b> $49a^2bc^2$		
<b>C</b> $2(6x-2)(6x+2)$		C $49a^2b^2c^2$		
<b>D</b> $(6x-2)^2(6x+2)$		<b>D</b> $343a^2b^2c^2$		
	M12845		M12872	
73. $\sqrt{4x^4} =$				
A 2				
<b>B</b> $2x$				
$\mathbf{C}$ 4 <i>x</i>				
<b>D</b> $2x^2$				
	M03067			

77. Which of the following is the graph of  $y = \frac{1}{4}x^2$ ?

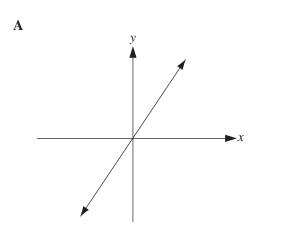


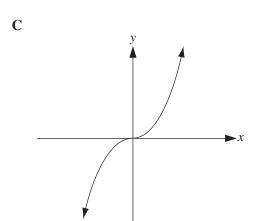


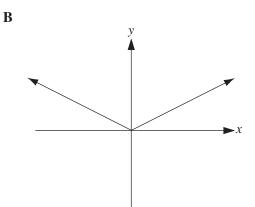


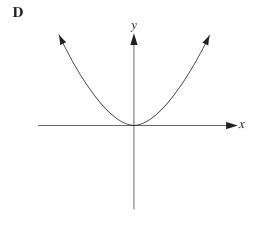


#### 78. Which of the following could be the graph of $y = x^3$ ?





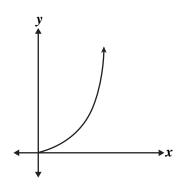




M02200

This is a sample of California High School Exit Examination questions. This is NOT an operational test form. Test scores cannot be projected based on performance on released test questions. Copyright © 2006 by the California Department of Education.

- **79.** Which equation BEST represents the part of the graph shown below?
- 81. The slope of the line shown below is  $\frac{2}{3}$ .

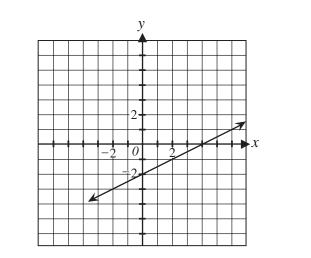


$$\mathbf{A} \quad y = 1.75x$$

- **B**  $y = 1.75x^2$
- **C** y = -1.75x

**D** 
$$y = -1.75x^2$$

M10760

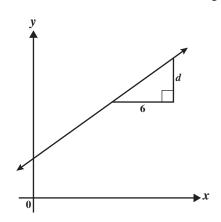


**80.** What is the slope of the line shown in the graph above?

**A** -2**B**  $-\frac{1}{2}$ 



**D** 2



What is the value of *d*?

- **A** 3
- **B** 4
- **C** 6
- **D** 9

M02078



M02556

based on performance on released test questions. Copyright © 2006 by the California Department of Education.

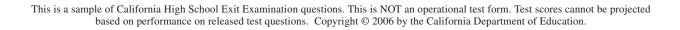
- 82. What is the equation of the graph shown below?
  - y 7 6 4 4 -3 -2 -1 1 2 -3 -2 -1 1 2 3 4 5x
  - **A** y = x 1 **B** y = x + 1 **C** y = x + 3**D** y = x - 3

M02035

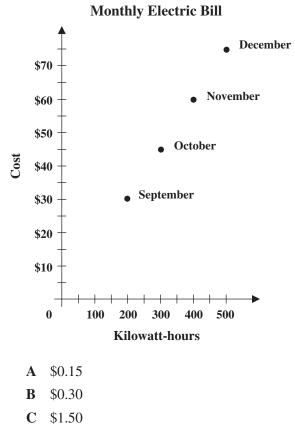
 $A - \frac{3}{2}$   $B - \frac{2}{3}$   $C - \frac{2}{3}$   $D - \frac{3}{2}$ 

M02077

83. What is the slope of the line below?



84. The graph below shows Francine's electric bill for 4 different months. What is the price per kilowatt-hour of Francine's electricity?



**D** \$6.67

M02681

- 85. In the inequality  $2x + \$10,000 \ge \$70,000$ , *x* represents the salary of an employee in a school district. Which phrase most accurately describes the employee's salary?
  - A At least \$30,000
  - **B** At most \$30,000
  - C Less than \$30,000
  - **D** More than \$30,000

M02621

86. Solve for *x*.

2x-3=7

$$\begin{array}{r}
 A & -5 \\
 B & -2 \\
 C & 2 \\
 D & 5
 \end{array}$$

M02771

**— 31 —** 

87.	Solve for <i>n</i> .	90. Stephanie is reading a 456-page book. During the past 7 days she has read 168		
2n + 3 < 17		pages. If she continues reading at the same rate, how many more days will it take her to complete the book?		
	A $n < 2$	A 12		
	<b>B</b> $n < 3$			
	C <i>n</i> < 5	<b>B</b> 14		
	<b>D</b> $n < 7$	C 19		
	M02040	<b>D</b> 24		
88.	The owner of an apple orchard ships apples in boxes that weigh 2 kilograms (kg) when empty. The average apple weighs 0.25 kg, and the total weight of a box filled with apples is 12 kg. How many apples are packed in each box? A 14	<ul> <li>91. Robert's toy car travels at 40 centimeters personal (cm/sec) at high speed and 15 cm/s at low speed. If the car travels for 15 secon at high speed and then 30 seconds at low speed, what distance would the car have traveled?</li> <li>A 1050 cm</li> </ul>		
	<b>B</b> 40			
	<b>C</b> 48	<b>B</b> 1200 cm		
	<b>D</b> 56	C 1425 cm		
	M10327	<b>D</b> 2475 cm		
89. Brad bought a \$6 binder and several packs of paper that cost \$0.60 each. If his total was \$13.20, how many packs of paper did Brad buy?		92. Sara can ride her bicycle 3 miles in 15 minutes. At this rate, how many miles can she ride her bicycle in 50 minutes?		
	<b>A</b> 2	A 5		
	<b>B</b> 6	<b>B</b> 10		
	<b>C</b> 12	C 15		
	<b>D</b> 22	<b>D</b> 20		
	M12223	M1217		

Question Number	Correct Answer	Standard	School Year of Exam
59	C	7AF1.1	2001-2002
60	D	7AF1.1	2001-2002
61	В	7AF1.1	2000-2001
62	В	7AF1.1	2000-2001
63	С	7AF1.1	2005-2006
64	С	7AF1.2	2002-2003
65	А	7AF1.2	2000-2001
66	С	7AF1.5	2001-2002
67	С	7AF1.5	2000-2001
68	В	7AF1.5	2004-2005
69	С	7AF1.5	2005-2006
70	D	7AF2.1	2001-2002
71	А	7AF2.1	2003-2004
72	D	7AF2.1	2004-2005
73	D	7AF2.2	2001-2002
74	В	7AF2.2	2000-2001
75	D	7AF2.2	2000-2001
76	С	7AF2.2	2004-2005
77	А	7AF3.1	2002-2003
78	С	7AF3.1	2000-2001
79	В	7AF3.1	2005-2006
80	С	7AF3.3	2001-2002
81	В	7AF3.3	2001-2002
82	С	7AF3.3	2000-2001
83	С	7AF3.3	2000-2001
84	A	7AF3.4	2003-2004
85	A	7AF4.1	2001-2002
86	D	7AF4.1	2001-2002
87	D	7AF4.1	2000-2001
88	В	7AF4.1	2003-2004
89	С	7AF4.1	2005-2006
90	A	7AF4.2	2001-2002
91	A	7AF4.2	2003-2004
92	В	7AF4.2	2004-2005

This is a sample of California High School Exit Examination questions. This is NOT an operational test form. Test scores cannot be projected based on performance on released test questions. Copyright © 2006 by the California Department of Education.

#### **MEASUREMENT AND GEOMETRY**

The following ten California mathematics academic content standards from the Measurement and Geometry strand are assessed on the CAHSEE by 17 test questions and are represented in this booklet by 39 released test questions. These questions represent only a few of the ways in which these standards may be assessed on the CAHSEE.

	GRADE 7 — MEASUREMENT AND GEOMETRY		
Standard Set 1.0	Students choose appropriate units of measure and use ratios to convert within and between measurement systems to solve problems:		
1.1	Compare weights, capacities, geometric measures, times, and temperatures within and between measurement systems (e.g., miles per hour and feet per second, cubic inches to cubic centimeters).		
1.2	Construct and read drawings and models made to scale.		
1.3	Use measures expressed as rates (e.g., speed, density) and measures expressed as products (e.g., person-days) to solve problems; check the units of the solutions; and use dimensional analysis to check the reasonableness of the answer.		
Standard Set 2.0	Students compute the perimeter, area, and volume of common geometric objects and use the results to find measures of less common objects. They know how perimeter, area and volume are affected by changes of scale:		
2.1	Use formulas routinely for finding the perimeter and area of basic two- dimensional figures and the surface area and volume of basic three- dimensional figures, including rectangles, parallelograms, trapezoids, squares, triangles, circles, prisms, and cylinders.		
2.2	Estimate and compute the area of more complex or irregular two- and three- dimensional figures by breaking the figures down into more basic geometric objects.		
2.3	Compute the length of the perimeter, the surface area of the faces, and the volume of a three-dimensional object built from rectangular solids. Understand that when the lengths of all dimensions are multiplied by a scale factor, the surface area is multiplied by the square of the scale factor and volume is multiplied by the cube of the scale factor.		
2.4	Relate the changes in measurement with a change of scale to the units used (e.g., square inches, cubic feet) and to conversions between units (1 square foot = 144 square inches or $[1 \text{ ft}^2] = [144 \text{ in}^2]$ , 1 cubic inch is approximately 16.38 cubic centimeters or $[1 \text{ in}^3] = [16.38 \text{ cm}^3]$ ).		

This is a sample of California High School Exit Examination questions. This is NOT an operational test form. Test scores cannot be projected based on performance on released test questions. Copyright © 2006 by the California Department of Education.

#### Measurement and Geometry

Standard Set 3.0	Students know the Pythagorean theorem and deepen their understanding of plane and solid geometric shapes by constructing figures that meet given conditions and by identifying attributes of figures:
3.2	Understand and use coordinate graphs to plot simple figures, determine lengths and areas related to them, and determine their image under translations and reflections.
3.3	Know and understand the Pythagorean theorem and its converse and use it to find the length of the missing side of a right triangle and the lengths of other line segments and, in some situations, empirically verify the Pythagorean theorem by direct measurement.
3.4	Demonstrate an understanding of conditions that indicate two geometrical figures are congruent and what congruence means about the relationships between the sides and angles of the two figures.

#### 93. One millimeter is—

A 
$$\frac{1}{1000}$$
 of a meter.

**B** 
$$\frac{1}{100}$$
 of a meter.

- C 100 meters.
- **D** 1000 meters.

# 94. A boy is two meters tall. About how tall is the boy in feet (ft) and inches (in.)? (1 meter ≈ 39 inches.)

- **A** 5 ft 0 in.
- **B** 5 ft 6 in.
- **C** 6 ft 0 in.
- **D** 6 ft 6 in.

M02044

M00276

**— 35 —** 

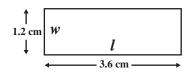
- **95.** Juanita exercised for one hour. How many seconds did Juanita exercise?
  - **A** 60
  - **B** 120
  - C 360
  - **D** 3,600

M03074

- 96. If Jill is driving at 65 miles per hour, what is her approximate speed in kilometers per hour? (1 mile  $\approx$  1.6 kilometers)
  - **A** 16
  - **B** 41
  - **C** 104
  - **D** 173

M13251

97. The actual width (*w*) of a rectangle is 18 centimeters (cm). Use the scale drawing of the rectangle to find the actual length (*l*).

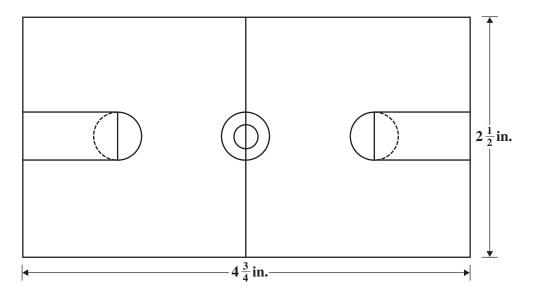


A 6 cm

**B** 24 cm

- **C** 36 cm
- **D** 54 cm

98. The scale drawing of the basketball court shown below is drawn using a scale of 1 inch (in.) = 24 feet (ft).

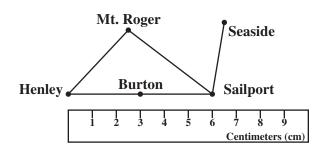


What is the length, in feet, of the basketball court?

- A 90 ft
- **B** 104 ft
- **C** 114 ft
- **D** 120 ft

M02233

99. Javier is using a ruler and a map to measure the distance from Henley to Sailport.



The actual distance from Henley to Sailport is 120 kilometers (km). What scale was used to create the map?

- A 1 cm = 6 km
- **B** 1 cm = 12 km
- C 1 cm = 15 km
- $\mathbf{D} \quad 1 \, \mathrm{cm} = 20 \, \mathrm{km}$

# 100. Sixty miles per hour is the same rate as which of the following?

- A 1 mile per minute
- **B** 1 mile per second
- C 6 miles per minute
- **D** 360 miles per second

M02473

M21169

101. Beverly ran six miles at the speed of four miles per hour. How long did it take her to run that distance?

$$A = \frac{2}{3} hr$$
$$B = 1\frac{1}{2} hrs$$
$$C = 4 hrs$$

**D** 6 hrs

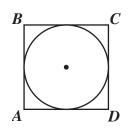
102. Marcus can type about 42 words per minute. If he types at this rate for 30 minutes without stopping, about how many words will he type?

Α	1260
B	2100
С	2520
D	4200

M21029

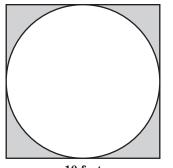
- 103. A landscaper estimates that landscaping a new park will take 1 person 48 hours. If4 people work on the job and they each work6-hour days, how many days are needed to complete the job?
  - **A** 2
  - **B** 4
  - **C** 6
  - **D** 8

M11541



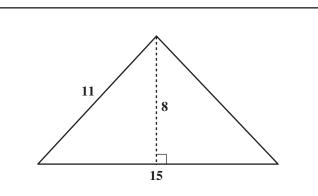
- 104. In the figure above, the radius of the inscribed circle is 6 inches (in.). What is the perimeter of square *ABCD* ?
  - A  $12\pi$  in.
  - **B**  $36\pi$  in.
  - C 24 in.
  - **D** 48 in.

M02236



10 feet

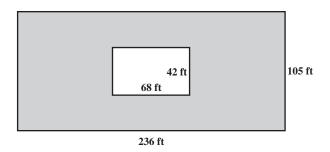
- 105. The largest possible circle is to be cut from a 10-foot square board. What will be the approximate area, in square feet, of the remaining board (shaded region)? ( $A = \pi r^2$  and  $\pi \approx 3.14$ )
  - A 20
  - **B** 30
  - **C** 50
  - **D** 80



- **106.** What is the area of the triangle shown above?
  - A 44 square units
  - **B** 60 square units
  - C 88 square units
  - D 120 square units


M00101

M00404



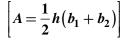
- 107. A rectangular pool 42 feet by 68 feet is on a rectangular lot 105 feet by 236 feet. The rest of the lot is grass. Approximately how many square feet is grass?
  - **A** 2,100
  - **B** 2,800
  - **C** 21,000
  - **D** 28,000

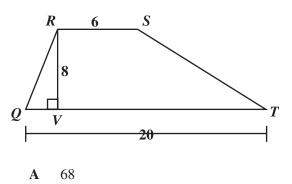
M00311



- **108.** What is the volume of the shoebox shown above in cubic inches (in.<sup>3</sup>)?
  - **A** 29
  - **B** 75
  - **C** 510
  - **D** 675

109. What is the area, in square units, of trapezoid *QRST* shown below?

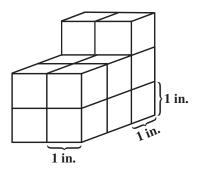




- **B** 104
- C 208
- **D** 960

M12087

110. One-inch cubes are stacked as shown in the drawing below.

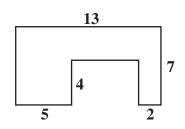


#### What is the total surface area?

- **A** 19 in.<sup>2</sup>
- **B** 29 in.<sup>2</sup>
- C 32 in.<sup>2</sup>
- **D** 38 in.<sup>2</sup>

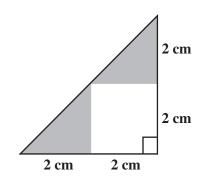
M02812

**— 40 —** 



- 111. In the figure shown above, all the corners form right angles. What is the area of the figure in square units?
  - A 67
  - **B** 73
  - **C** 78
  - **D** 91

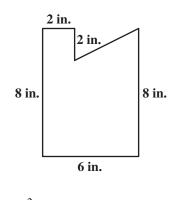
- M00318
- 112. What is the area of the shaded region in the figure shown below?



- $\mathbf{A} = 4 \text{ cm}^2$
- **B**  $6 \text{ cm}^2$
- $C = 8 \text{ cm}^2$
- **D**  $16 \text{ cm}^2$

M02814

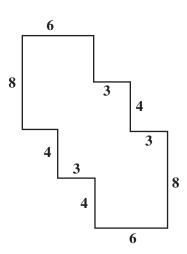
113. A right triangle is removed from a rectangle as shown in the figure below. Find the area of the remaining part of the rectangle.



- **A** 40 in.<sup>2</sup> **B** 44 in.<sup>2</sup>
- **C** 48 in.<sup>2</sup>
- **D** 52 in.<sup>2</sup>
- **D** 32 III.

M02093

**114.** In the figure below, every angle is a right angle.

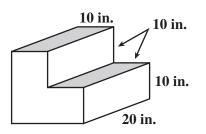


What is the area, in square units, of the figure?

- A 96
- **B** 108
- **C** 120
- **D** 144

M10790

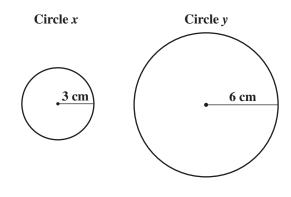
115. The short stairway shown below is made of solid concrete. The height and width of each step is 10 inches (in.). The length is 20 inches.



What is the volume, in cubic inches, of the concrete used to create this stairway?

- A 3000
- **B** 4000
- **C** 6000
- **D** 8000





116. The two circles shown above have radii of 3 cm and 6 cm.

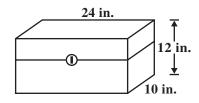
Wh	at is	$\frac{\text{Circumference of Circle } x}{\text{Circumference of Circle } y}?$
A	$\frac{1}{4}$	
B	$\frac{1}{2}$	
С	$\frac{\pi}{4}$	
D	$\frac{\pi}{2}$	

M02217

- 117. Bonni has two similar rectangular boxes. The dimensions of box 1 are twice those of box 2. How many times greater is the volume of box 1 than the volume of box 2?
  - **A** 3
  - **B** 6
  - **C** 8
  - **D** 9

M21061

118. Gina is painting the rectangular tool chest shown in the diagram below.

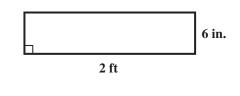


If Gina paints only the outside of the tool chest, what is the total surface area, in square inches (in.<sup>2</sup>), she will paint?

- A 368
- **B** 648
- **C** 1296
- **D** 2880

M20643

119. The width of the rectangle shown below is 6 inches (in.). The length is 2 feet (ft).



What is the area of the rectangle in square inches?

- **A** 12
- **B** 16
- **C** 60
- **D** 144

M03243

120. One cubic inch is approximately equal to 16.38 cubic centimeters. Approximately how many cubic centimeters are there in 3 cubic inches?

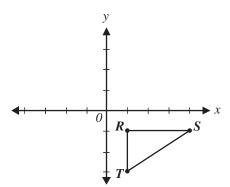
- **A** 5.46
- **B** 13.38
- **C** 19.38
- **D** 49.14

M02700

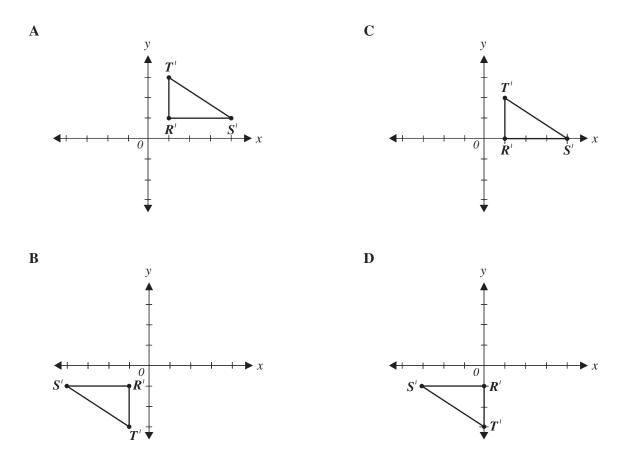
121. A rectangular field is 363 feet long and 240 feet wide. How many acres is the field? (1 acre = 43,560 square feet)

- **A** 2
- **B** 3
- **C** 4
- **D** 5





122. Which of the following triangles R'S'T' is the image of triangle *RST* that results from reflecting triangle *RST* across the *y*-axis?

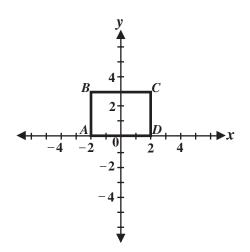


M02861

- 123. The points (1, 1), (2, 3), (4, 3), and (5, 1) are the vertices of a polygon. What type of polygon is formed by these points?
  - A Triangle
  - **B** Trapezoid
  - C Parallelogram
  - D Pentagon

M02718

**124.** The graph of rectangle *ABCD* is shown below.

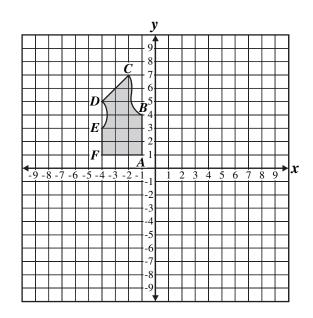


What is the area, in square units, of rectangle *ABCD*?

- **A** 6
- **B** 10
- **C** 12
- **D** 14

M03136

125. A clothing company created the following diagram for a vest.

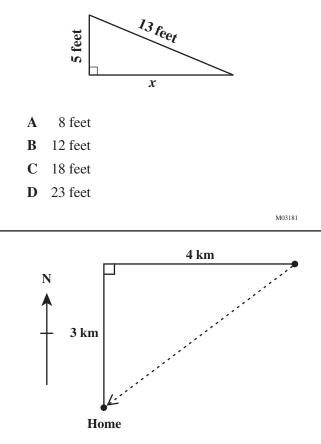


To show the other side of the vest, the company will reflect the drawing across the *y*-axis. What will be the coordinates of *C* after the reflection?

- **A** (2,7)
- **B** (7, 2)
- C (-2, -7)
- **D** (-2,7)

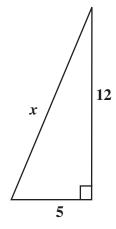


**126.** What is the value of *x* in the right triangle shown below?



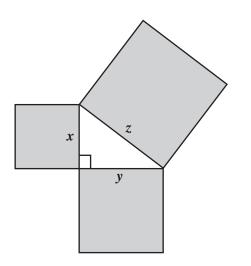
- 127. The club members hiked 3 kilometers north and 4 kilometers east, but then went directly home as shown by the dotted line. How far did they travel to get home?
  - A 4 km
  - **B** 5 km
  - C 6 km
  - **D** 7 km

M00120



- 128. What is the value of *x* in the triangle shown above?
  - **A** 11
  - **B** 13
  - **C** 17
  - **D** 169

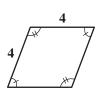
129. In the drawing below, the figure formed by the squares with sides that are labeled *x*, *y*, and *z* is a right triangle.



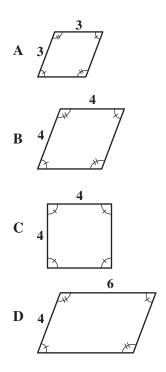
Which equation is true for all values of *x*, *y*, and *z*?

- $\mathbf{A} \quad x + y = z$
- $\mathbf{B} \quad x^2 + y^2 = z^2$
- $\mathbf{C} \quad x^2 \bullet y^2 = z^2$
- $\mathbf{D} \quad \frac{1}{2} xy = z$

M25150

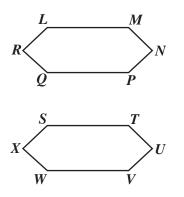


130. Which figure is congruent to the figure shown above?





131. In the diagram below, hexagon *LMNPQR* is congruent to hexagon *STUVWX*.



Which side is the same length as  $\overline{MN}$ ?

- A  $\overline{NP}$
- **B**  $\overline{TU}$
- $C \overline{UV}$
- **D**  $\overline{WX}$

M13069

This is a sample of California High School Exit Examination questions. This is NOT an operational test form. Test scores cannot be projected based on performance on released test questions. Copyright © 2006 by the California Department of Education.

**— 48 —** 

Question Number	Correct Answer	Standard	School Year of Exam
93	А	7MG1.1	2002-2003
94	D	7MG1.1	2001-2002
95	D	7MG1.1	2001-2002
96	С	7MG1.1	2004-2005
97	D	7MG1.2	2001-2002
98	С	7MG1.2	2000-2001
99	D	7MG1.2	2005-2006
100	А	7MG1.3	2001-2002
101	В	7MG1.3	2001-2002
102	А	7MG1.3	2003-2004
103	А	7MG1.3	2004-2005
104	D	7MG2.1	2001-2002
105	А	7MG2.1	2000-2001
106	В	7MG2.1	2000-2001
107	С	7MG2.1	2000-2001
108	D	7MG2.1	2000-2001
109	В	7MG2.1	2005-2006
110	D	7MG2.2	2001-2002
111	А	7MG2.2	2001-2002
112	А	7MG2.2	2000-2001
113	В	7MG2.2	2000-2001
114	С	7MG2.2	2004-2005
115	С	7MG2.3	2002-2003
116	В	7MG2.3	2000-2001
117	С	7MG2.3	2003-2004
118	С	7MG2.3	2004-2005
119	D	7MG2.4	2002-2003
120	D	7MG2.4	2000-2001
121	А	7MG2.4	2004-2005
122	В	7MG3.2	2000-2001
123	В	7MG3.2	2000-2001
124	С	7MG3.2	2003-2004
125	А	7MG3.2	2005-2006
126	В	7MG3.3	2002-2003
127	В	7MG3.3	2001-2002
128	В	7MG3.3	2000-2001
129	В	7MG3.3	2005-2006
130	В	7MG3.4	2001-2002
131	В	7MG3.4	2003-2004



## MATHEMATICAL REASONING

The following six California mathematics academic content standards from the Mathematical Reasoning strand are assessed on the CAHSEE by 8 test questions and are represented in this booklet by 20 released test questions. These questions represent only a few of the ways in which these standards may be assessed on the CAHSEE.

NOTE: Each question in this strand also addresses a standard in one of the other five strands and is classified by that strand for purposes of reporting student scores. For example, the first question in the following set is classified as 7MR1.1 and also 7MG1.3.

	GRADE 7 — MATHEMATICAL REASONING
Standard Set 1.0	Students make decisions about how to approach problems:
1.1	Analyze problems by identifying relationships, distinguishing relevant from irrelevant information, identifying missing information, sequencing and prioritizing information, and observing patterns.
1.2	Formulate and justify mathematical conjectures based on a general description of the mathematical question or problem posed.
Standard Set 2.0	Students use strategies, skills, and concepts in finding solutions:
2.1	Use estimation to verify the reasonableness of calculated results.
2.3	Estimate unknown quantities graphically and solve for them by using logical reasoning and arithmetic and algebraic techniques.
2.4	Make and test conjectures by using both inductive and deductive reasoning.
Standard Set 3.0	Students determine a solution is complete and move beyond a particular problem by generalizing to other situations:
3.3	Develop generalizations of the results obtained and the strategies used and apply them to new problem situations.

- 132. Chris drove 100 kilometers from San Francisco to Santa Cruz in 2 hours and 30 minutes. What computation will give Chris' average speed, in kilometers per hour?
  - **A** Divide 100 by 2.5.
  - **B** Divide 100 by 2.3.
  - **C** Multiply 100 by 2.5.
  - **D** Multiply 100 by 2.3.

M03164

A flower shop delivery van traveled these distances during one week: 104.4, 117.8, 92.3, 168.7, and 225.6 miles. How many gallons of gas were used by the delivery van during this week?

# 133. What other information is needed in order to solve this problem?

- A The average speed traveled in miles per hour
- **B** The cost of gasoline per gallon
- C The average number of miles per gallon for the van
- **D** The number of different deliveries the van made

M00138

#### 134. A shipping company has 25 offices that shipped 60,000 packages last week. The offices were open 6 days and used 80,000 kilowatt-hours of electricity. Which pieces of information given above are necessary to find the average number of packages shipped per day last week?

- A the number of offices and the number of packages
- **B** the number of packages and the amount of electricity used
- C the number of packages and the number of days open during the week
- **D** the number of days open during the week and the amount of electricity used

# — **51** -

# 135. If *n* is any odd number, which of the following is true about n + 1?

- A It is an odd number.
- **B** It is an even number.
- C It is a prime number.
- **D** It is the same number as n 1.

M00155

136. The table below shows the flight times from San Francisco (S.F.) to New York (N.Y.).

Leave	Arrive
S.F. Time	N.Y. Time
8:30 A.M.	4:50 p.m.
12:00 noon	8:25 p.m.
3:30 P.M.	11:40 p.m.
9:45 P.M.	5:50 a.m.

#### Which flight takes the longest?

- A The flight leaving at 8:30 A.M.
- **B** The flight leaving at 12:00 noon
- **C** The flight leaving at 3:30 P.M.
- **D** The flight leaving at 9:45 P.M.

M00376

# 137. If *a* is a positive number and *b* is a negative number, which expression is always positive?

- A a-b
- **B** a+b
- $\mathbf{C} \quad a \times b$
- **D**  $a \div b$

**138.** Use the addition problems below to answer the question.

$\frac{1}{2} + \frac{1}{4} = \frac{3}{4}$
$\frac{1}{2} + \frac{1}{4} + \frac{1}{8} = \frac{7}{8}$
$\frac{1}{2} + \frac{1}{4} + \frac{1}{8} + \frac{1}{16} = \frac{15}{16}$
$\frac{1}{2} + \frac{1}{4} + \frac{1}{8} + \frac{1}{16} + \frac{1}{32} = \frac{31}{32}$

Based on this pattern, what is the sum of

1	1	1	1		1,
$\frac{1}{2}^{+}$	$\frac{-}{4}$ +	8	$\overline{16}^{+}$	•••	1024

- **A**  $\frac{1001}{1024}$ **b** 1010
- **B**  $\frac{1010}{1024}$
- $\mathbf{C} \quad \frac{1023}{1024}$
- **D**  $\frac{1025}{1024}$

M21115

139. The table below shows the number of visitors to a natural history museum during a 4-day period.

Day	Number of Visitors
Friday	597
Saturday	1115
Sunday	1346
Monday	365

Which expression would give the BEST estimate of the total number of visitors during this period?

$$\mathbf{A} \quad 500 + 1100 + 1300 + 300$$

**B** 600 + 1100 + 1300 + 300

C 600 + 1100 + 1300 + 400

 $\textbf{D} \quad 600 + 1100 + 1400 + 400$ 

M11112

#### 140. Which is the best estimate of $326 \times 279$ ?

- A 900B 9,000
- **C** 90,000
- **D** 900,000

M00277

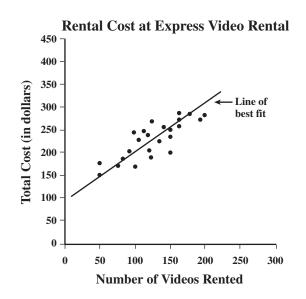
**— 52 —** 

- 141. Marcus plans to buy a CD that has a regular price of \$13.99. It is on sale for 10% off, but Marcus will have to pay 7% sales tax. Which is the MOST reasonable estimate of the total cost of the CD including tax?
  - A \$12.50
  - **B** \$13.50
  - **C** \$14.50
  - **D** \$15.50
- 142. The temperature on a mountain peak was 7 degrees Fahrenheit (°F) at 6:00 p.m. By 8:00 p.m., the temperature had dropped to 0°F. If the temperature continued to drop at about the same rate, which is the BEST estimate of the temperature at 11:00 p.m.?
  - A  $-20^{\circ}F$
  - **B**  $-14^{\circ}$ F
  - $C 10^{\circ}F$
  - $D 9^{\circ}F$

M20451

M11869

- 143. Sally paid \$1.89 for 5 plums. About how many plums would she get for \$10?
  - A 4 B 5 C 10 D 25



- 144. Using the line of best fit shown on the scatterplot above, which of the following best approximates the rental cost per video to rent 300 videos?
  - A \$3.00
  - **B** \$2.50
  - **C** \$2.00
  - **D** \$1.50

145. The graph below shows the value of Whistler Company stock at the end of every other year from 1994 to 2000.





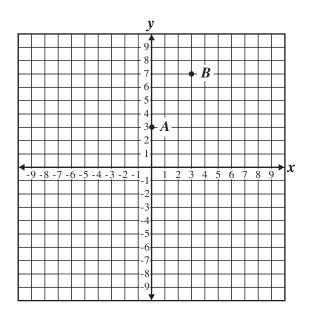
From this graph, which of the following was the most <u>probable</u> value of Whistler Company stock at the end of 1992?

- A -\$10
- **B** \$1
- **C** \$10
- **D** \$20

M02898

This is a sample of California High School Exit Examination questions. This is NOT an operational test form. Test scores cannot be projected based on performance on released test questions. Copyright © 2006 by the California Department of Education.

146. If a line passes through the points *A* and *B* shown below, approximately where does the line cross the *x*-axis?



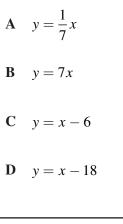
- A between -3 and -2
- **B** between 0 and -1
- **C** between 0 and 1
- **D** between 1 and 2

M10702

147. The table below shows values for *x* and corresponding values for *y*.

x	у
21	3
14	2
28	4
7	1

Which of the following represents the relationship between *x* and *y*?



M00377

#### 148. The winning number in a contest was less than 50. It was a multiple of 3, 5, and 6. What was the number?

- **A** 14
- **B** 15
- **C** 30
- **D** It cannot be determined.

149. Lia used the following process to find the slope of the line described by the equation 3y + 5x = 12.

Step 1: Subtract 5x<br/>from each side.3y = -5x + 12Step 2: Divide each<br/>side by 3. $y = -\frac{5}{3}x + 4$ Step 3: The slope of<br/>y = mx + b is m.Slope is  $-\frac{5}{3}$ 

According to Lia's method, which expression gives the slope of the line described by the equation ax + by = c?

$$\mathbf{A} \quad -\frac{a}{b}$$
$$\mathbf{B} \quad \frac{a}{b}$$
$$\mathbf{C} \quad -\frac{b}{a}$$
$$\mathbf{D} \quad \frac{b}{a}$$

а

M11892

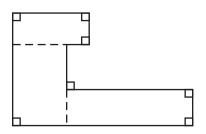
Len runs a mile in 8 minutes. At this rate how long will it take him to run a 26-mile marathon?

- 150. Which of the following problems can be solved using the same arithmetic operations that are used to solve the problem above?
  - A Len runs 26 miles in 220 minutes. How long does it take him to run each mile?
  - **B** A librarian has 356 books to place on 18 shelves. Each shelf will contain the same number of books. How many books can the librarian place on each shelf?
  - **C** A cracker box weighs 200 grams. What is the weight of 100 boxes?
  - **D** Each basket of strawberries weighs 60 grams. How many baskets can be filled from 500 grams of strawberries?

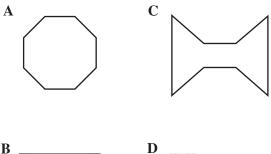
M00137

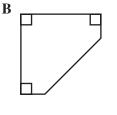
— **56** —

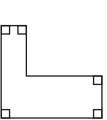
151. Mia found the area of this shape by dividing it into rectangles as shown.



Mia could use the same method to find the area for which of these shapes?







M25128

This is a sample of California High School Exit Examination questions. This is NOT an operational test form. Test scores cannot be projected based on performance on released test questions. Copyright © 2006 by the California Department of Education.

— **57** —

Question Number	Correct Answer	Standard 1	Standard 2	School Year of Exam
132	А	7MR1.1	7MG1.3	2001-2002
133	С	7MR1.1	7NS1.2	2000-2001
134	С	7MR1.1	7MG1.3	2005-2006
135	В	7MR1.2	7AF1.1	2001-2002
136	В	7MR1.2	7MG1.1	2000-2001
137	А	7MR1.2	7AF1.1	2003-2004
138	С	7MR1.2	7NS1.2	2005-2006
139	С	7MR2.1	7NS1.2	2002-2003
140	С	7MR2.1	7NS1.2	2000-2001
141	В	7MR2.1	7NS1.3	2003-2004
142	С	7MR2.1	7AF4.2	2004-2005
143	D	7MR2.1	7AF4.2	2005-2006
144	D	7MR2.3	7PS1.2	2001-2002
145	С	7MR2.3	7AF1.5	2000-2001
146	А	7MR2.3	7AF3.3	2004-2005
147	А	7MR2.4	7AF1.1	2002-2003
148	С	7MR2.4	7NS1.2	2000-2001
149	А	7MR3.3	7AF4.1	2002-2003
150	С	7MR3.3	7NS1.2	2001-2002
151	D	7MR3.3	7MG2.2	2004-2005

This is a sample of California High School Exit Examination questions. This is NOT an operational test form. Test scores cannot be projected based on performance on released test questions. Copyright © 2006 by the California Department of Education.

## ALGEBRA I

The following ten California mathematics academic content standards from the Algebra I strand are assessed on the CAHSEE by 12 test questions and are represented in this booklet by 33 released test questions. These questions represent only a few of the ways in which these standards may be assessed on the CAHSEE.

	ALGEBRA I
Standard Set 2.0	Students understand and use such operations as taking the opposite, finding the reciprocal, <u>and</u> taking a root, <del>and raising to a fractional power</del> . They understand and use the rules of exponents.*
Standard Set 3.0	Students solve equations and inequalities involving absolute values.
Standard Set 4.0	Students simplify expressions before solving linear equations and inequalities in one variable, such as $3(2x-5) + 4(x-2) = 12$ .
Standard Set 5.0	Students solve multistep problems, including word problems, involving linear equations and linear inequalities in one variable and provide justification for each step.
Standard Set 6.0	Students graph a linear equation and compute the <i>x</i> - and <i>y</i> - intercepts (e.g., graph $2x + 6y = 4$ ). They are also able to sketch the region defined by linear inequality (e.g., they sketch the region defined by $2x + 6y < 4$ ).*
Standard Set 7.0	Students verify that a point lies on a line, given an equation of the line. Students are able to derive linear equations by using the point-slope formula.*
Standard Set 8.0	Students understand the concepts of parallel lines and perpendicular lines and how their slopes are related. Students are able to find the equation of a line perpendicular to a given line that passes through a given point.*
Standard Set 9.0	Students solve a system of two linear equations in two variables algebraically and are able to interpret the answer graphically. Students are able to solve a system of two linear inequalities in two variables and to sketch the solution sets.
Standard Set 10.0	Students add, subtract, multiply, and divide monomials and polynomials. Students solve multistep problems, including word problems, by using these techniques.
Standard Set 15.0	Students apply algebraic techniques to solve rate problems, work problems, and percent mixture problems.

\* The crossed-out portion of this standard is not assessed on the CAHSEE, but is still included in grade-level standards.

152. If $x = -7$ , then $-x =$ A $-7$ B $-\frac{1}{7}$ C $\frac{1}{7}$	<ul> <li>155. If x is an integer, what is the solution to  x - 3  &lt; 1?</li> <li>A {-3}</li> <li>B {-3, -2, -1, 0, 1}</li> <li>C {3}</li> <li>D {-1, 0, 1, 2, 3}</li> </ul>
D 7 153. The perimeter, P, of a square may be found by using the formula $\left(\frac{1}{4}\right)P = \sqrt{A}$ , where A is the area of the square. What is the perimeter of the square with an area of 36 square inches? A 9 inches B 12 inches C 24 inches D 72 inches Toto 154. What is the reciprocal of $\frac{ax^2}{y}$ ? $A = \frac{ax^2}{y}$ $B = \frac{y}{ax^2}$ $C = \frac{ax^2}{y}$ $D = \frac{y}{ax^2}$	<b>156.</b> Assume <i>y</i> is an integer and solve for <i>y</i> .  y + 2  = 9 A $\{-11, 7\}$ B $\{-7, 7\}$ C $\{-7, 11\}$ D $\{-11, 11\}$ <b>157.</b> If <i>x</i> is an integer, which of the following the solution set for $3 x  = 1$ ? A $\{0, 5\}$ B $\{-5, 5\}$ C $\{-5, 0, 5\}$ D $\{0, 45\}$

M03035

$$|y+2|=9$$

M02242

which of the following is or 3|x| = 1?

M00059

This is a sample of California High School Exit Examination questions. This is NOT an operational test form. Test scores cannot be projected based on performance on released test questions. Copyright © 2006 by the California Department of Education.

- 158. Which of the following is equivalent to 4(x + 5) - 3(x + 2) = 14?
  - **A** 4x + 20 3x 6 = 14**B** 4x + 5 - 3x + 6 = 14
  - C 4x + 5 3x + 2 = 14
  - **D** 4x + 20 3x 2 = 14

M02936

- 159. Which of the following is equivalent to 9 - 3x > 4(2x - 1)?
  - **A** 13 < 11x
  - **B** 13 > 11x
  - **C** 10 > 11x
  - **D** 6x > 0

M02531

$$\frac{20}{x} = \frac{4}{x-5}$$

160. Which of the following is equivalent to the equation shown above?

- A x(x-5) = 80
- $\mathbf{B} \quad 20(x-5) = 4x$
- $\mathbf{C} \quad 20x = 4(x-5)$
- **D** 24 = x + (x 5)

M02403

- 161. Which of the following is equivalent to 1-2x > 3(x-2)?

M02231

- 162. Colleen solved the equation 2(2x + 5) = 8 using the following steps.
  - Given: 2(2x + 5) = 8Step 1: 4x + 10 = 8Step 2: 4x = -2Step 3:  $x = -\frac{1}{2}$

#### To get from Step 2 to Step 3, Colleen-

- A divided both sides by 4.
- **B** subtracted 4 from both sides.
- **C** added 4 to both sides.
- **D** multiplied both sides by 4.

M03139

**163.** Solve for *x*.

$$5(2x-3)-6x < 9$$

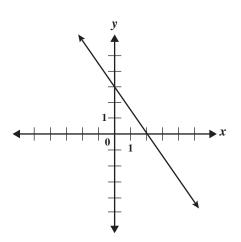
**A** x < -1.5 **B** x < 1.5 **C** x < 3**D** x < 6

M02938

164. Which inequality represents the solution of (11x + 2) + (6x + 4) + (x + 5) > 90? A  $x > \frac{79}{18}$ 

**B** 
$$x > \frac{79}{17}$$
  
**C**  $x > \frac{101}{18}$   
**D**  $x > \frac{101}{17}$ 

M20669

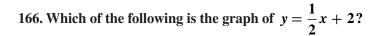


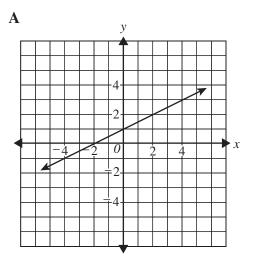
165. What is an equation of the line shown in the graph above?

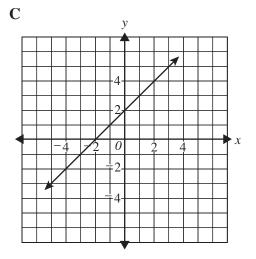
**A** 
$$y = -\frac{3}{2}x + 3$$
  
**B**  $y = -\frac{2}{3}x + 2$ 

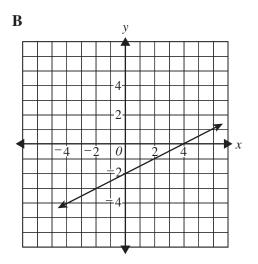
**C** 
$$y = \frac{3}{2}x - 3$$
  
**D**  $y = \frac{2}{3}x - 2$ 

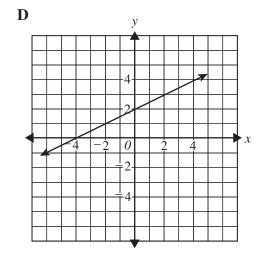
M00228









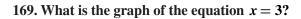


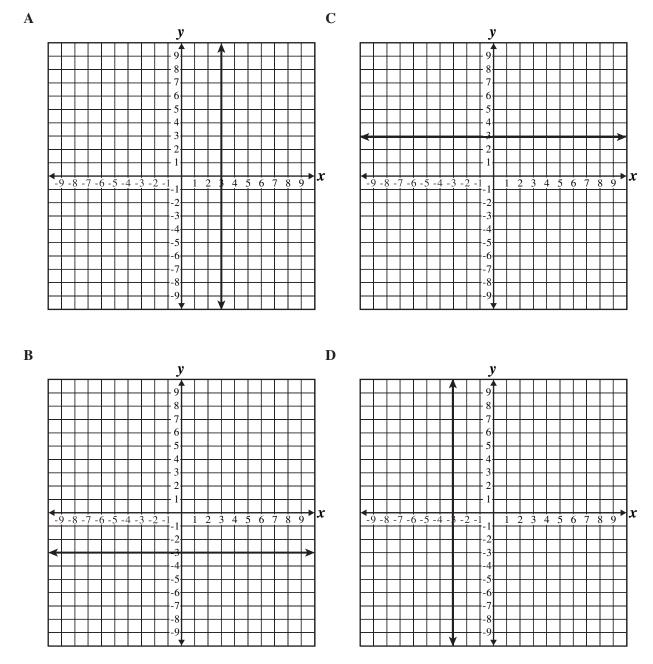
- 167. What is the *y*-intercept of the line 2x 3y = 12?
  - **A** (0, -4)
  - **B** (0, −3)
  - **C** (2, 0)
  - **D** (6, 0)

M02591

168. What are the coordinates of the *x*-intercept of the line 3x + 4y = 12?

- A (0, 3)
- **B** (3, 0)
- **C** (0, 4)
- **D** (4, 0)





M13541

This is a sample of California High School Exit Examination questions. This is NOT an operational test form. Test scores cannot be projected based on performance on released test questions. Copyright © 2006 by the California Department of Education.

С

D

 $\overline{3}$ 

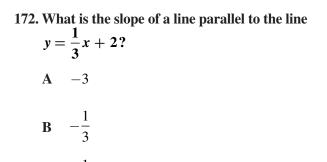
2

- 170. Which of the following points lies on the line y = x?
  - A (-4, -4)
  - **B** (-4, 4)
  - **C** (4, -4)
  - **D** (-4, 0)

M02594

- 171. Which of the following points lies on the line 4x + 5y = 20?
  - **A** (0, 4)
  - **B** (0, 5)
  - **C** (4, 5)
  - **D** (5, 4)

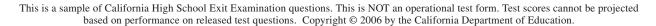
M02565



- **173.** Which of the following statements describes parallel lines?
  - A Same y-intercept but different slopes
  - **B** Same slope but different *y*-intercepts
  - **C** Opposite slopes but same *x*-intercepts
  - **D** Opposite *x*-intercepts but same *y*-intercept

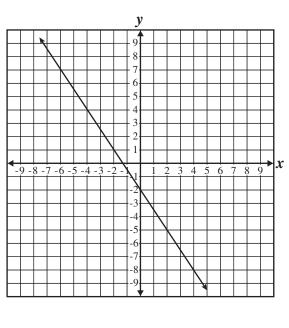
M02610

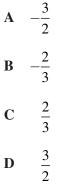
M02653



M02651

- 174. Which of the following could be the equation of a line parallel to the line y = 4x 7?
  - $\mathbf{A} \quad y = \frac{1}{4}x 7$
  - **B** y = 4x + 3
  - **C** y = -4x + 3
  - $\mathbf{D} \quad y = -\frac{1}{4}x 7$
- 175. What is the slope of a line parallel to the line below?





- $\begin{cases} 7x + 3y = -8\\ -4x y = 6 \end{cases}$
- 176. What is the solution to the system of equations shown above?

  - **D** (2, 2)

M02956

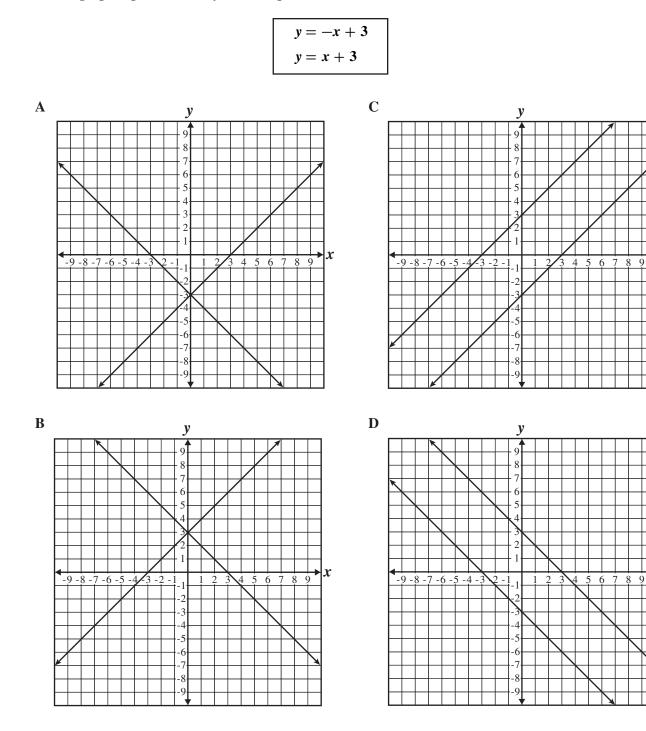
$$\begin{cases} y = 3x - 5 \\ y = 2x \end{cases}$$

- 177. What is the solution of the system of equations shown above?
  - A (1, -2)
  - **B** (1, 2)
  - **C** (5, 10)
  - **D** (-5, -10)

M02649

This is a sample of California High School Exit Examination questions. This is NOT an operational test form. Test scores cannot be projected based on performance on released test questions. Copyright © 2006 by the California Department of Education.

**— 67 —** 



178. Which graph represents the system of equations shown below?

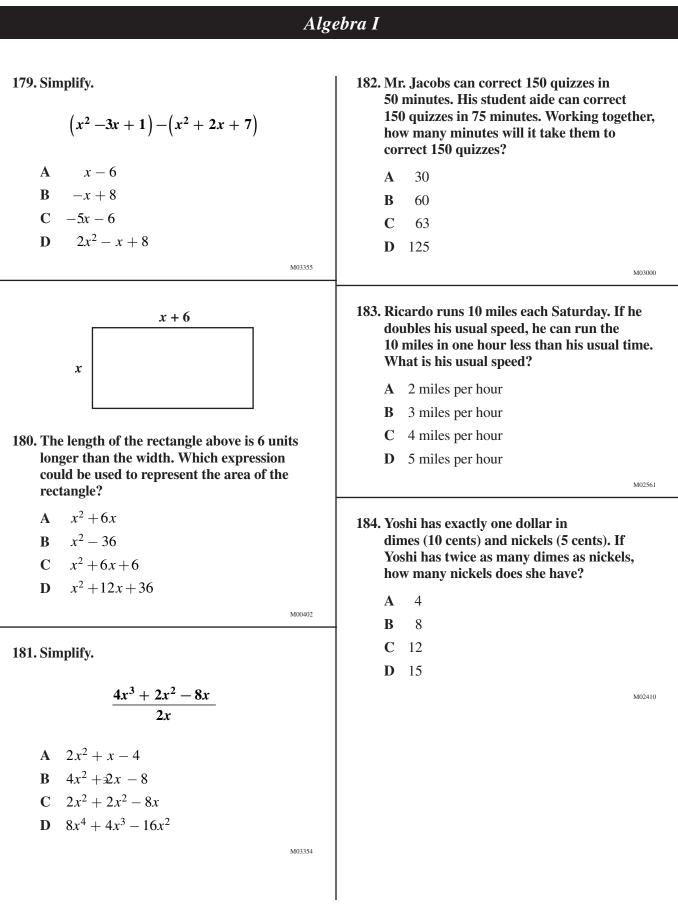


x

x

#### 

This is a sample of California High School Exit Examination questions. This is NOT an operational test form. Test scores cannot be projected based on performance on released test questions. Copyright © 2006 by the California Department of Education.



This is a sample of California High School Exit Examination questions. This is NOT an operational test form. Test scores cannot be projected based on performance on released test questions. Copyright © 2006 by the California Department of Education.

Question Number	Correct Answer	Standard	School Year of Exam
152	D	1A2.0	2001-2002
153	C	1A2.0	2001-2002
154	D	1A2.0	2004-2005
155	C	1A3.0	2001-2002
156	A	1A3.0	2000-2001
157	В	1A3.0	2000-2001
158	A	1A4.0	2001-2002
159	В	1A4.0	2001-2002
160	В	1A4.0	2000-2001
161	C	1A4.0	2000-2001
162	A	1A5.0	2002-2003
163	D	1A5.0	2001-2002
164	A	1A5.0	2005-2006
165	A	1A6.0	2002-2003
166	D	1A6.0	2001-2002
167	A	1A6.0	2000-2001
168	D	1A6.0	2000-2001
169	A	1A6.0	2005-2006
170	A	1A7.0	2002-2003
171	A	1A7.0	2001-2002
172	C	1A8.0	2001-2002
173	В	1A8.0	2000-2001
174	В	1A8.0	2000-2001
175	A	1A8.0	2004-2005
176	В	1A9.0	2001-2002
177	C	1A9.0	2000-2001
178	В	1A9.0	2003-2004
179	C	1A10.0	2002-2003
180	A	1A10.0	2000-2001
181	A	1A10.0	2003-2004
182	A	1A15.0	2001-2002
183	D	1A15.0	2004-2005
184	A	1A15.0	2005-2006

This is a sample of California High School Exit Examination questions. This is NOT an operational test form. Test scores cannot be projected based on performance on released test questions. Copyright © 2006 by the California Department of Education.

**— 70 —** 

# Mathematics Released Test Questions October 2006

71321-010443 • U63E10 • Printed in U.S.A. I.N. 998929